


Erasmus+ Master Student Loan Guarantee Facility
Implementation Update



Reporting date: 31/12/2023



#### Disclaimer

This presentation contains general information about the implementation results of the Erasmus+ Master Student Loan Guarantee Facility. It is given in a summary form and does not purport to be complete. It is current as of the date of this presentation only and may change without notice. EIF and the EIB Group have no obligation to update this information or to release any revisions to this information. No representation or warranty, express or implied, is or will be made and no liability or responsibility is or will be accepted by EIF or by the EIB Group in respect of the accuracy or completeness of the information contained herein and any such liability is expressly disclaimed.

All figures are expressed in EUR (except otherwise stated) and are converted at the historical rates.

#### Status of Erasmus+ Master Student Loan Guarantee Facility implementation as of 31/12/2023

- 8 guarantee contracts signed\*
  - covering 7 countries
  - for a total guarantee amount of EUR 5.4M
- Expecting to provide over EUR 104.9M of financing to Final Recipients
- Currently enabling the support of 1,145 Final Recipients

### Countries with guarantee contracts signed



Note: The map presented is for illustrative purposes and is without prejudice to the status of or sovereignty over any territory.

<sup>\*</sup> Refers to active contracts

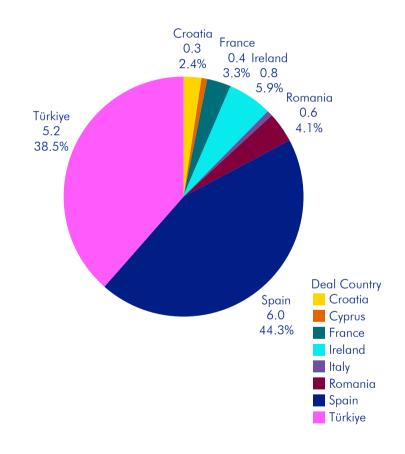
#### ERASMUS - GF Portfolio - by Country

(transactions and amounts committed to Final Recipients)

Country*	Transactions to Final Recipients	% of Total	Amount Committed to Final Recipients (in M EUR)	% of Total
Croatia	32	2.8%	0.3	2.4%
Cyprus	10	0.9%	0.1	0.8%
France	47	4.1%	0.4	3.3%
Ireland	82	7.1%	0.8	5.9%
Italy	8	0.7%	0.1	0.8%
Romania	44	3.8%	0.6	4.1%
Spain	478	41.4%	6.0	44.3%
Türkiye	453	39.3%	5.2	38.5%
Grand Total	1,154	100.0%	13.6	100.0%

# ERASMUS - GF Portfolio - by Country

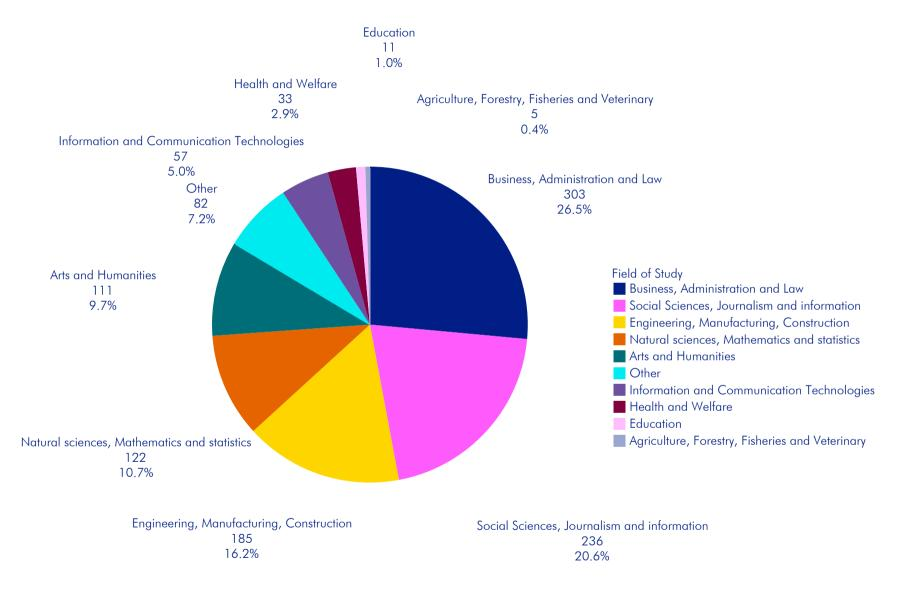
(amounts committed to Final Recipients in M EUR)



<sup>\*</sup> Countries where financing to an eligible Final Recipient has been granted, based on the Financial Intermediary location

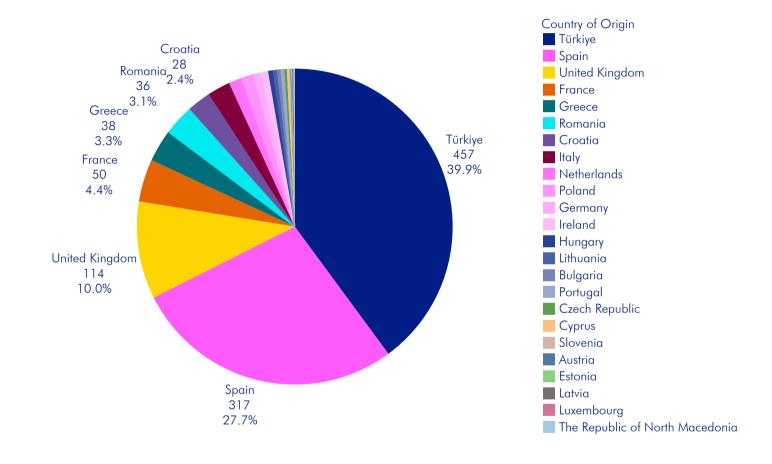
# ERASMUS - GF - Breakdown per Field of Study

(number of students)



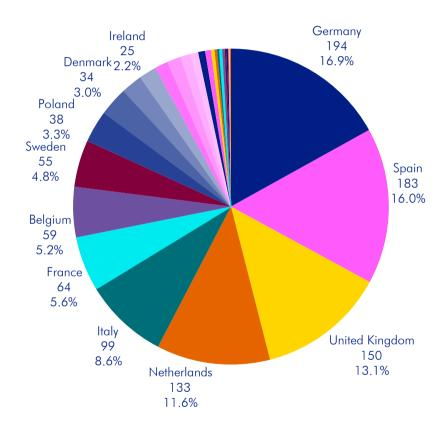
ERASMUS - GF - Breakdown per Country of Origin

(number of students)



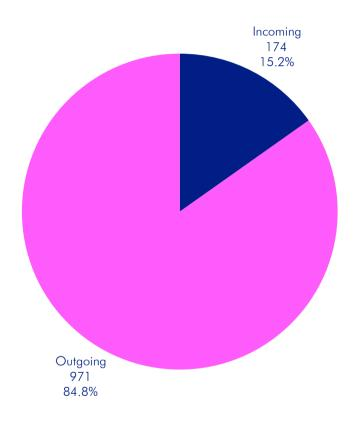
# ERASMUS - GF - Breakdown per Country of Destination

(number of students)





ERASMUS - GF - Split between incoming and outgoing students (number of students)



Note: Incoming students are the ones whose country of Master's degree is the same as Financial Intermediary country